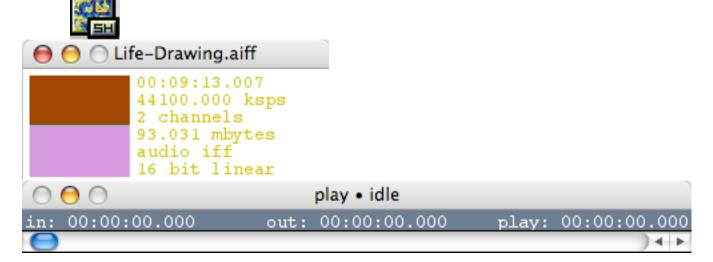
Composition: Electronic Media I

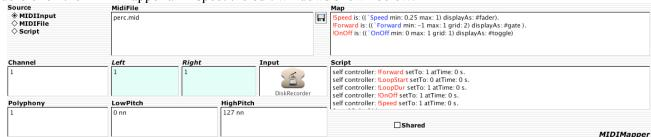
Sept. 19, 2007

Intro to Sound Hack

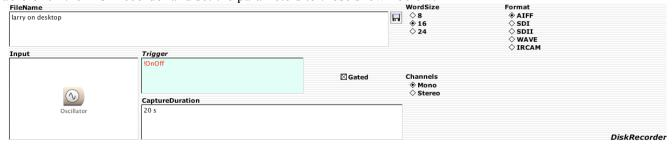
- 1. Sound Hack background:
 - a. Tom Erbe
 - b. History
 - c. Uses
 - d. Sound out
 - e. Icon:



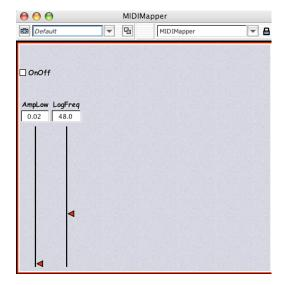
- 2. Launch Sound Hack by clicking on its icon in the dock, show below.
- 2. Double-click the MIDIMapper an inspect the edit windows shown below:



3. Double-click the DiskRecorder and set the parameters to those shown below:



4. Compile the Sound from the MIDIMapper and notice the Virtual Control Surface shown below:



Note that the OnOff button toggles recording on and off.

5. Words of warning about recording to aiff files in this manner.